

Student Name \_\_\_\_\_

Eachweek record the date, the number of minutes you read to your child each night, and the book title and author. Please sign and return to your child's homeroom teacher monthly.

Date	Minutes	Book Name and author		

## Parent/Guardian signature\_\_\_\_\_

Date	Minutes	Book Name and author

## Parent/Guardian signature\_\_\_\_\_


Date	Minutes	Book Name and author

## Parent/Guardian signature\_\_\_\_\_

Date	Minutes Book Name and author			

Parent/Guardian signature\_\_\_\_\_

For Office/Teacher Use Only:	
Date returned	Teacher Signature
Date hours input into system	Coordinator Signature



## Read Aloud Program Instructions

- 1. Refer to the Read Aloud Book List to select a book to read.
- 2. Read to your child each night for at least 15 minutes.
- 3. Record the book title, author, and minutes read on the Read Aloud Recording form.
- 4. At the end of each month, return the form to your child's teacher.
- 5. New forms will be provided at the beginning of each month, or are available as a download on our website (<u>www.odysseyprepacademy.com</u>).
- 6. Parents/Guardians will receive volunteer hours, up to one (1) hour per week, four (4) hours per month.

This program is highly recommended for students in Pre-K through  $6^{th}$  grade (note – this does not replace the your child's independent reading log).

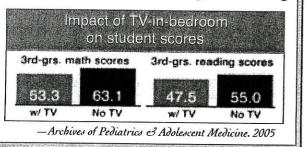
Reading to your child will help build vocabulary, improve reading comprehension, show an increase in achievement, and instill a love of reading in your child.

you find in garage sales or thrift shops—has the same words as a brand new copy for \$12.95. Reading families use the **3 B's** (to help the **3 R's**): *Books, Bathroom,* and *Bed Lamp.* Make sure there's a box for books and magazines in the bathroom for idle or



captive moments, and add one near the kitchen table. Install a reading lamp near the child's bed and allow the privilege of staying up 15 minutes later to read (or just look at book's pictures) in bed. It might be the most important night-school he'll ever attend.

8. THERE is a strong connection between over-viewing of TV by children and underachieving in school. Simply put: those who watch the most know the least. Research shows that up to 10 TV-hours a week has no impact on children's grades but beyond that the grades decline. Sixty percent of children now have a TV in their bedroom. Oh-oh! A side-by-side comparison of third-graders' math and reading scores tells it all in the chart below—scores of children with or without a TV in their bedroom. The average child spends 1,460 hours a year watching



TV/DVD's and playing computer games—equal to watching "Gone With the Wind" 392 times year. What about buying those computer programs or tapes you see advertised on TV that teach reading? Read on.

9. THE most economical device to teach reading is already in your home. Finland's children have the highest reading

scores in the world and they use this device



more than any other country—and it's free! It's closed-captioning on the TV. Turn it on by using the "menu" button on the remote to reach the "cc" area. Children unconsciously absorb the sight of the words and their sounds, making connections to how print is used. It's like having a free magazine subscription in the home. All print counts. What about recorded books—do they count? Read on.

10. WHILE a recorded voice is not as good as a live adult who can stop and explain something in the story, it's better than nothing. It's also a great assist for the parent who has

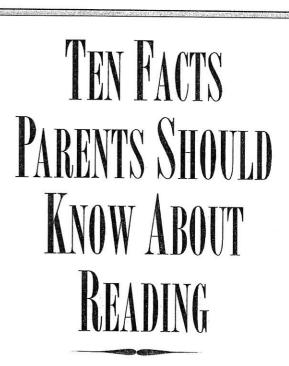


a reading disability or for whom English is a second language. (Incidentally, reading to a child in a foreign

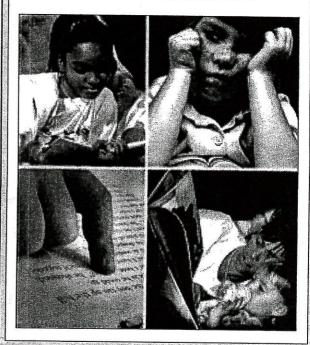
language accomplishes many of the same things—feeds vocabulary and builds a bridge to the love of reading and books.) Public libraries have huge collections of audio books—all available for *free*.



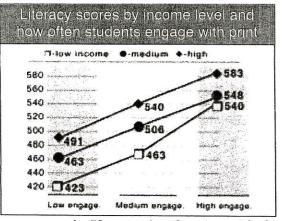
For more details on these subjects, see Jim Trelease's Web site www.trelease-on-reading.com. © Jim Trelease 2009. This brochure may be freely reproduced by nonprofit institutions with permission of the author (see Web site).



BY JIM TRELEASE Author of the New York Times Bestseller The Read-Aloud Handbook



- 1. READING is the most important subject in school. Why? Because a child needs reading in order to master most of the *other* subjects. It's *extremely* difficult to do word problems in math if you can't read the words. How can you answer the questions in social studies or science if you can't read and understand the textbook? If it's so important, how does a child "get good at it"? Read on.
- 2. ACROSS the world, children who read the most, read the best. And that includes all social levels—rich or poor, urban or suburban. Here's a chart involving 250,000

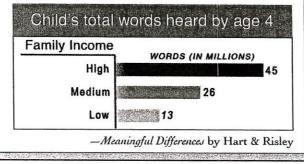


teenagers in 32 countries. Starting with the left column (low engage.), we see students from three income levels who read the least, then those who read a moderate amount, and finally those who read the most (also the widest variety of print—books, magazines, fiction, nonfiction). Among all incomes, the more they read at home, the higher they scored, but the biggest gain for low-income students was when they entered that "most engaged" category. So how do we get them to read more at home? Read on.

3. WE humans are pleasure-seekers, doing things over and over if we *like it*. We go to

favorite restaurants and order the food and beverages we *like*, not the stuff we hate. So if you want to ensure children visit "reading" more often, make sure they *like it* more than they *bate it*. How do we get them to like it that much? Read on.

- 4. READ aloud to them, even as infants. Initially, the sound of your voice is a beacon of calmness, conditioning the child to associate you and the book with security. As the child grows, so too does the time you should spend reading in one sitting, from a few minutes to at least 20 minutes, from picture books to chapter books. I can see the benefits for younger children but I thought my 1st-grader was supposed to come home and read to me. How can he get better at reading if I'm doing the reading? Read the next paragraph.
- 5. LISTENING comprehension comes before reading comprehension. You must hear a word before you can say it or read and write it. If you've never heard the word "enormous" in a meaningful way, you won't understand it when it's time to read or write it. There's a kind of "word reservoir" in a child's brain and one of the jobs of a parent is to pour so many words into it that it overflows into speech and then reading and writing. By age four, high-income children have heard 45 million words from their families and low-income children have heard just 13 million. That's a 32 millionword difference equalling one year's head-



start for the advantaged child. HUGE FACTOR: a child spends 900 hours a year in school and 7,800 hours at home. Who's the most important teacher? At what age do you stop reading to a child? Read on.

- 6. CHILDREN usually read on one level and listen on a higher level. It's usually not until eighth grade that the reading level catches up to the listening level. This means that first-graders can hear and understand third- and fourth-grade books they can't read yet. These chapter books gradually introduce them to new words, new ideas, and the world beyond their neighborhood-and that, in turn, helps them better understand what they need to read in their school books. Simple sentences in Dr. Seuss books like "Hop on Pop" were written to be read by beginning readers to themselves; that's why the cover label reads "I Can Read It All by Myself." Six-yearolds are capable of understanding sentences that are longer and richer than "All Fall. Fall off the wall" but an adult must help by reading richer sentences like, "Mr. McGregor was on his hands and knees planting out cabbages, but he jumped up and ran after Peter, waving a rake and calling out, "Stop thief!" (The Tale of Peter Rabbit) What about families that can't afford books? Read on.
- 7. THE top winter Olympians come from states where they have the most ice and snow. And reading research shows that children who come from homes with the most print—books, magazines, and newspapers—have the highest reading scores. They also use the library more than those with lower scores. Libraries have the most and best books in the world—all for *free*. Remember: a used book for 50 cents—like